
# Hipro M300+ 60 CELL SERIES







#### **ABOUT TALESUN**

Talesun Solar Technologies Co., Ltd. is one of the world's largest integrated PV manufacturers. Its standard and high-efficiency product offerings are among the most powerful and cost-effective in the industry. With over 6 GW of modules installed globally, we are a leading solar energy company built upon proven product reliability and sustainable performance.

#### **KEY FEATURES**

**300W** Highest power output

**15W** Higher than industry level

PID Free Certified by TUV Rheinland **10 years** Material & workmanship warranty

**25 years** Linear power output warranty

- Higher power output: With passivated backside and BSF technology
- Robust design: Certified to withstand up to 2400 Pa wind load and up to 5400 Pa snow load
- Excellent low light performance on cloudy days, mornings and evenings
- High reliability, strict module BOM selection

#### **QUALITY WARRANTY**

TALESUN guarantees that defects will not appear in materials and workmanship defined by IEC61215, IEC61730 and UL1703 under normal installation, use and maintenance as specified in Talesun's installation manual for 10 years from the warranty starting date.



#### **PERFORMANCE WARRANTY**

#### **Monocrystalline Solar Cell Modules**

- a) During the first year, TALESUN guarantees the nominal power output of the product will be no less than 97% of the labeled power output.
- b) From year 2 to year 24, the nominal power decline will be no more than 0.7% in each year; by the end of year 25, the nominal power output will be no less than 80% of the labeled power output.

#### **ELECTRICAL PARAMETERS**

Model	TP660M			
Maximum Power (Pmax/W)	285	290	295	300
Operating Voltage (Vmpp/V)	32.1	32.4	32.6	32.9
Operating Current (Impp/A)	8.88	8.96	9.05	9.12
Open-Circuit Voltage (Voc/V)	39.1	39.3	39.5	39.7
Short-Circuit Current (Isc/A)	9.41	9.47	9.52	9.58
Module Efficiency ηm(%)	17.6	17.9	18.2	18.5
Power Tolerance		0-+3%		
Temperature Coefficient	Pmax	<b>-0.39%/</b> °C		
	Voc	-0.30%/ °C		
	lsc	+0.05%/ °C		
Noct		45±2°C		

\* STC: 1000w/ m<sup>2</sup> ,25 °C ,AM 1.5

#### **OTHER PARAMETERS**

Cell Type	Mono Crystalline
Cell Dimensions	156*156mm(6inch)
Cell Arrangement	60(6*10)
Weight	18.5kg(40.8lbs)
Module Dimensions	1640*990*35mm(64.6*39.0*1.4inch)
Cable Length	900mm(35.4inch)
Cable Cross Section Size	4mm²(0.006sq.in)
Front Glass	3.2mm High Transmission, Tempered Glass
No.of Bypass Diodes	3/6
Packing Configeration (1)	30pcs/Pallet, 840pcs/40hq
Packing Configeration (2)	30pcs+5pcs/Pallet, 910pcs/40hq
Frame	Anodized Aluminium Alloy
Junction Box	IP65/IP67

## **OPERATING CONDITIONS**

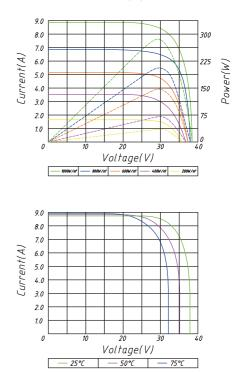
Maximum System Voltage	1000V/DC(IEC)
Operating Temp.	-40 °C -+85 °C
Maximum Series Fuse	15A
Static Loading	5400Pa
Conductivity at Ground	≤ 0.1Ω
Safety Class	П
Resistance	≥100MΩ
Connector	MC4 & YC2

#### TALESUN SOLAR TECHNOLOGIES CO., LTD.

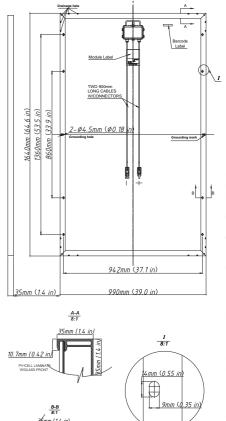
Email: sales@talesun.com Web: www.talesun.com Tel: + 86 400 885 1098

#### **I-V CURVE**

**TP660M Pm(W)270** 



## **TECHNICAL DRAWINGS**



PV-CELL L

10.7mm (0.42 in)

Specifications subject to technical changes without notice. Talesun Solar Rev. 2016.12

MOUNTING HOLE